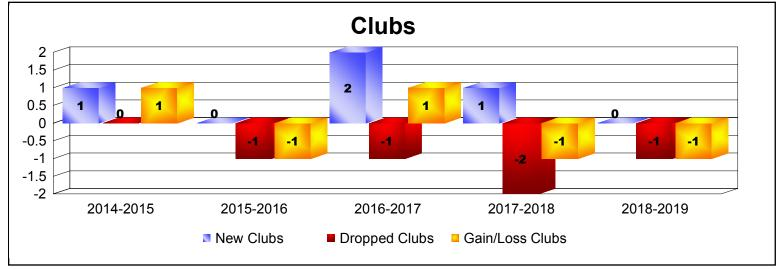
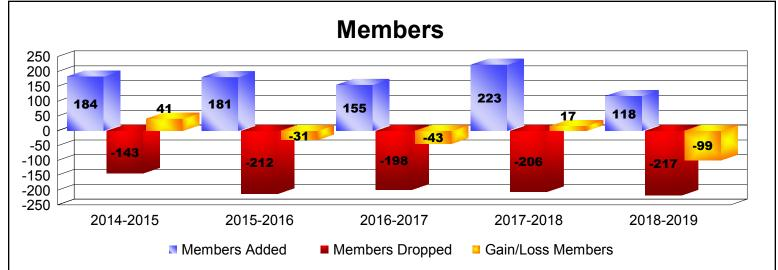
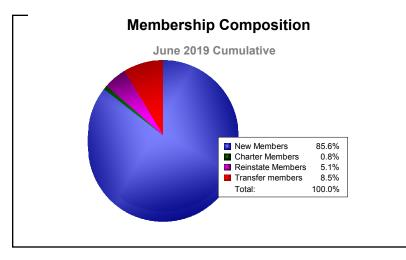
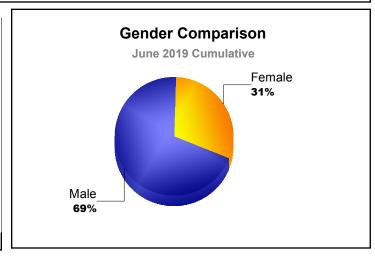
District 4 A3 As of June 2019 Cumulative

Year	New Clubs	Dropped Clubs	Gain/ Loss Clubs	New Members	Charter Members	Reinstate Members	Transfer Members	Total Member Added	Total Members Dropped	Gain/ Loss Members
2014-2015	1	0	1	149	23	5	7	184	-143	41
2015-2016	0	-1	-1	161	1	12	7	181	-212	-31
2016-2017	2	-1	1	96	43	7	9	155	-198	-43
2017-2018	1	-2	-1	171	25	14	13	223	-206	17
2018-2019	0	-1	-1	101	1	6	10	118	-217	-99
Average	1	-1	0	136	19	9	9	172	-195	-23









MBR0065 Page 1 of 1 10/3/2019 3:06:42PM